



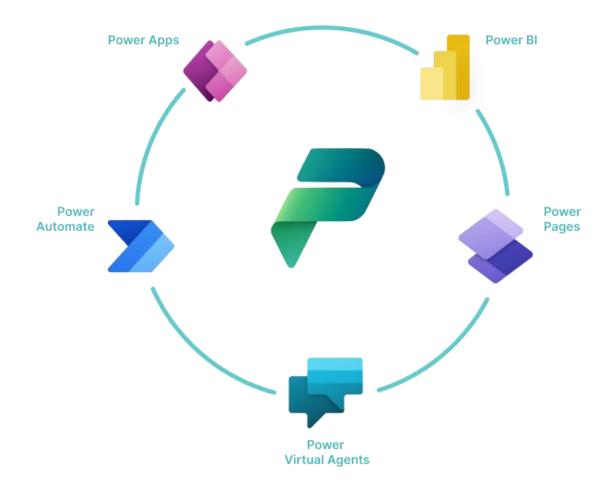
Agenda

- Power Platform
- What is TRIMIT BI?
- Demo
- How does it provide value to your organisation?
- The implementation process
- Requirements
- Next step
- Q&A

© TRIMIT Group

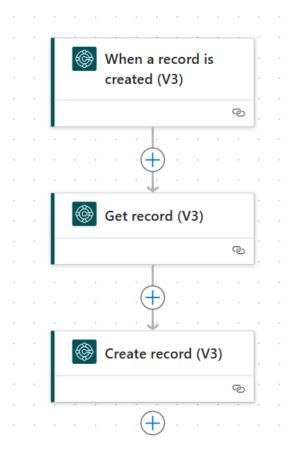


Power Platform









What is Power Automate?

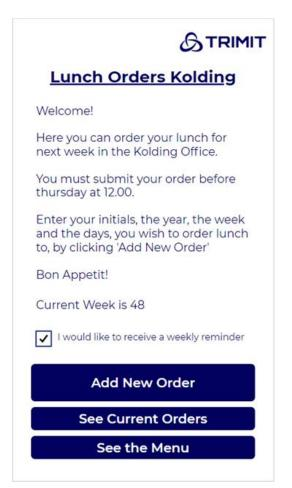
- Tool for automation of processes.
- What x happens, y should happen.

When to use Power Automate?

- As integrator between systems
- To automate processes in Busincess Central
- Initiate and automate flow based on e-mails.
- Flows for approvals



Microsoft PowerApps



My Lunch Order	<
Employee	
JGP	
Year	
2023	
Week Number	
49	
Monday	
✓ Tuesday	
Wednesday	
✓ Thursday	
Friday	
Comments	
I love lunch!	
Submit Order	

What is Power Apps?

- Tool to build apps for mobile and web
- Low code
- Prebuilt integrations

When to use Power Apps?

- When Business Central interface is not ideal for collecting information.
- To collect data to save outside Business Central



What is TRIMIT BI?

TRIMIT BI Operations

Sales performance, returns and complaints, purchase, inventory

TRIMIT BI Finance

• Chart of accounts, comparison to budgets, cashflow analysis, customer balance

TRIMIT BI Production

Pre and post calculation on production

TRIMIT BI Vendor Performance

Supplier performance, supplier comparison

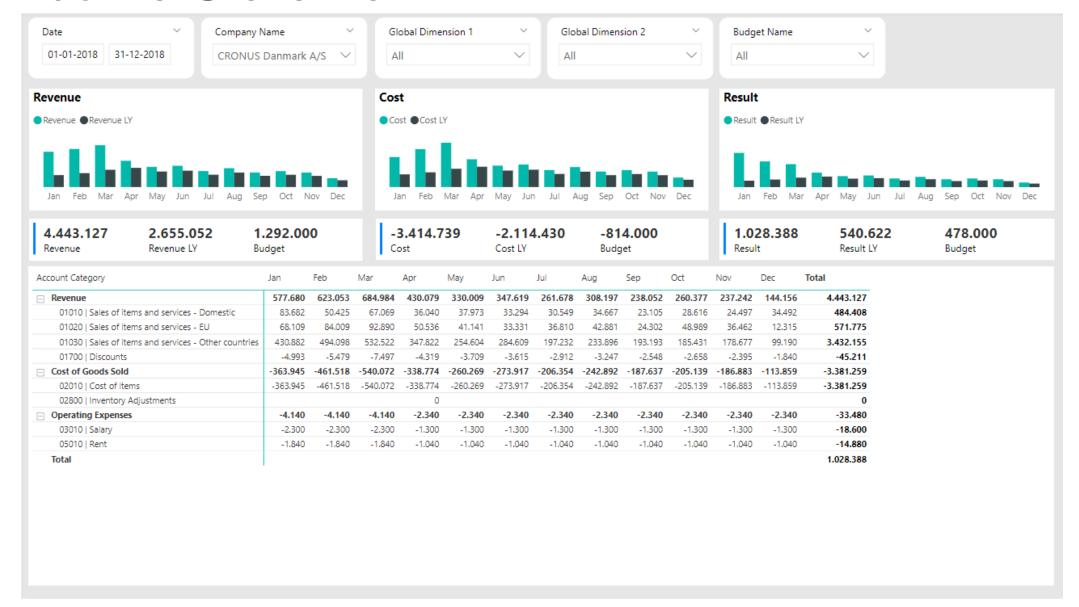




Live Demo

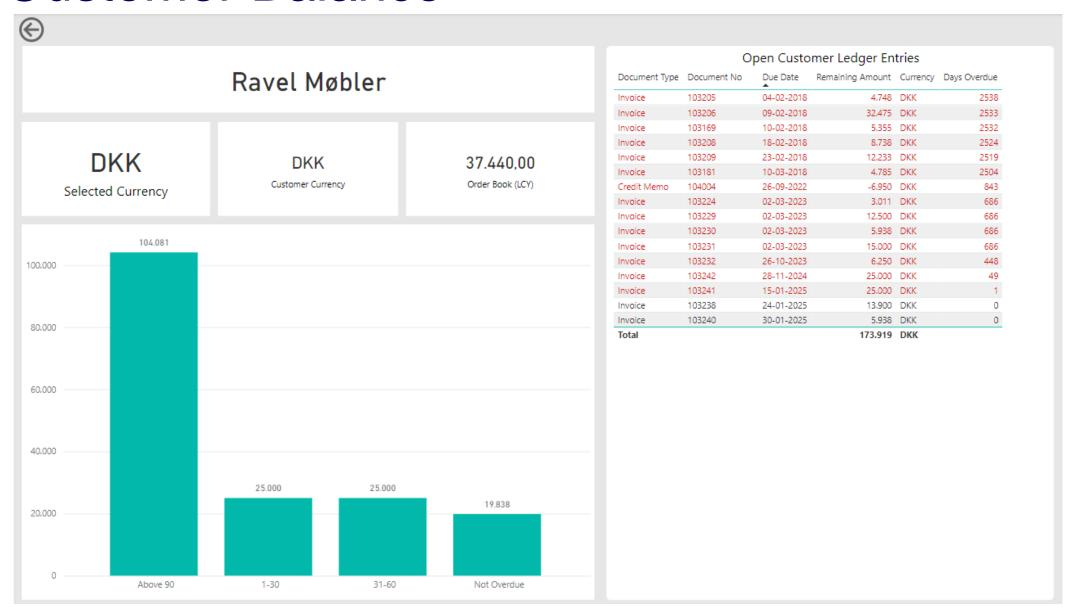


Income Statement



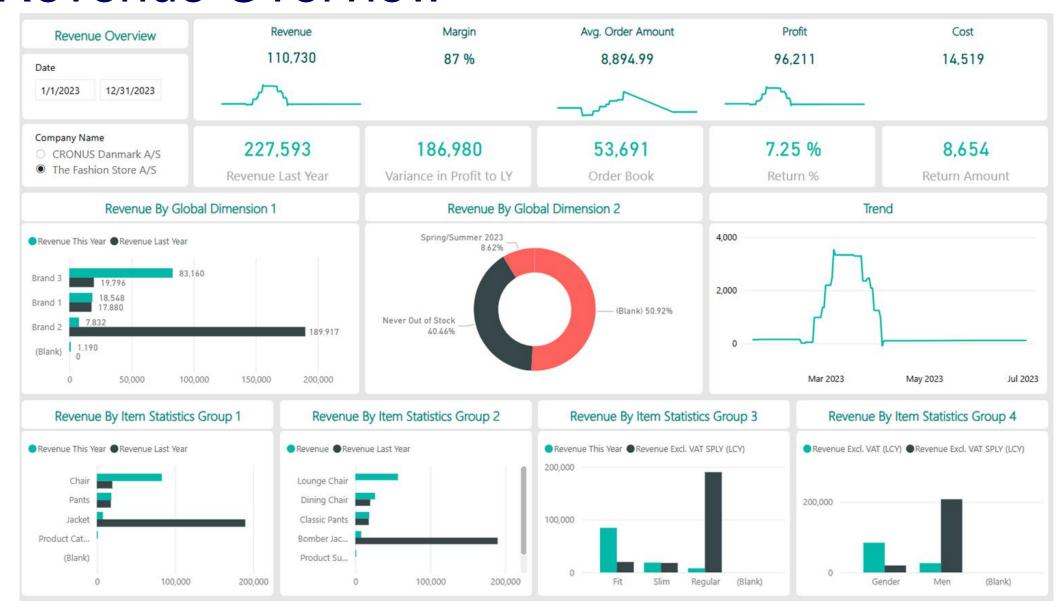


Customer Balance



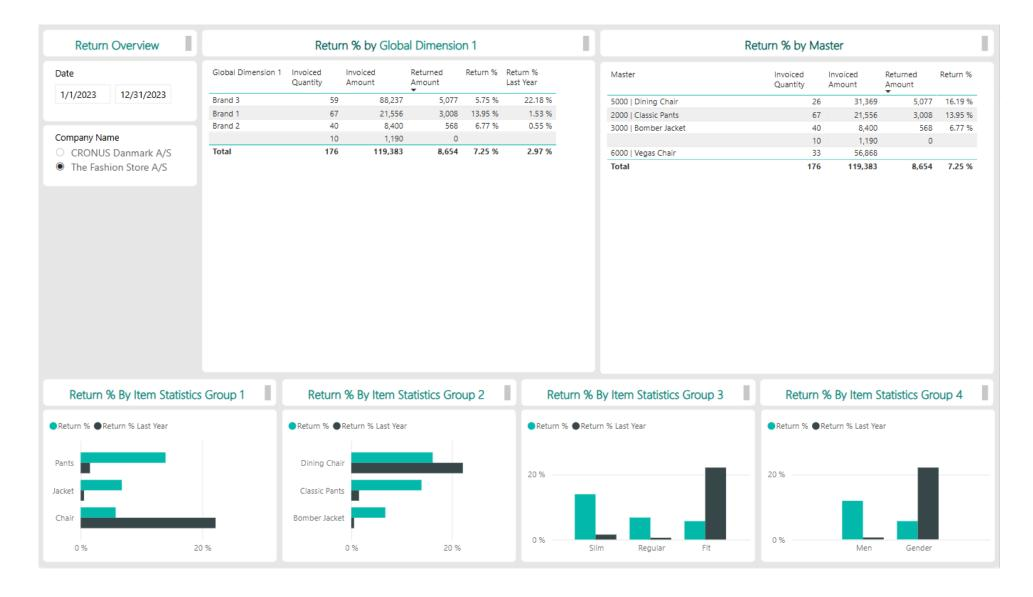


Revenue Overview





Return Overview



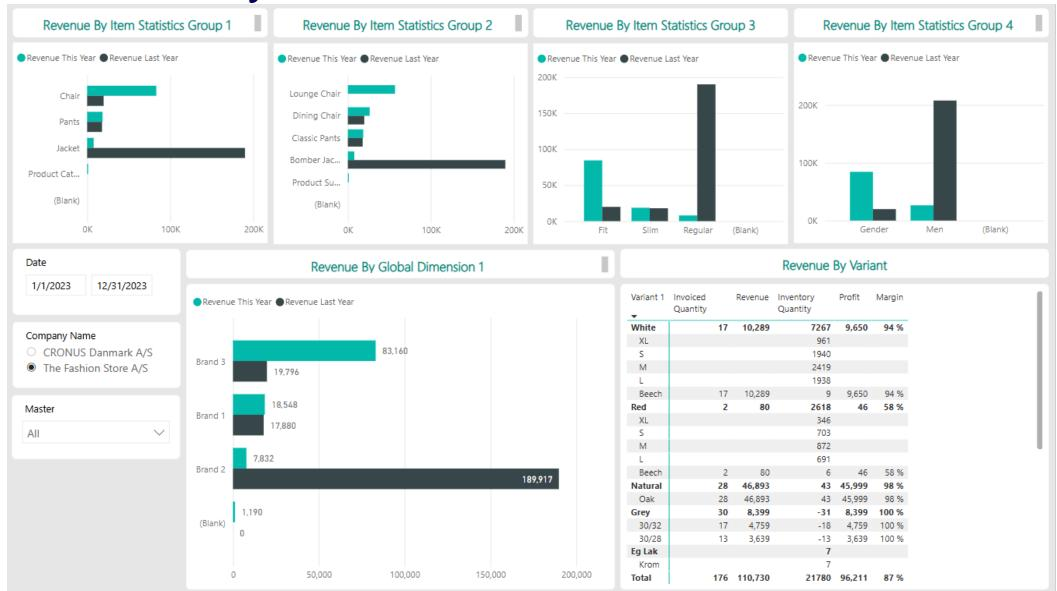


Return Reason



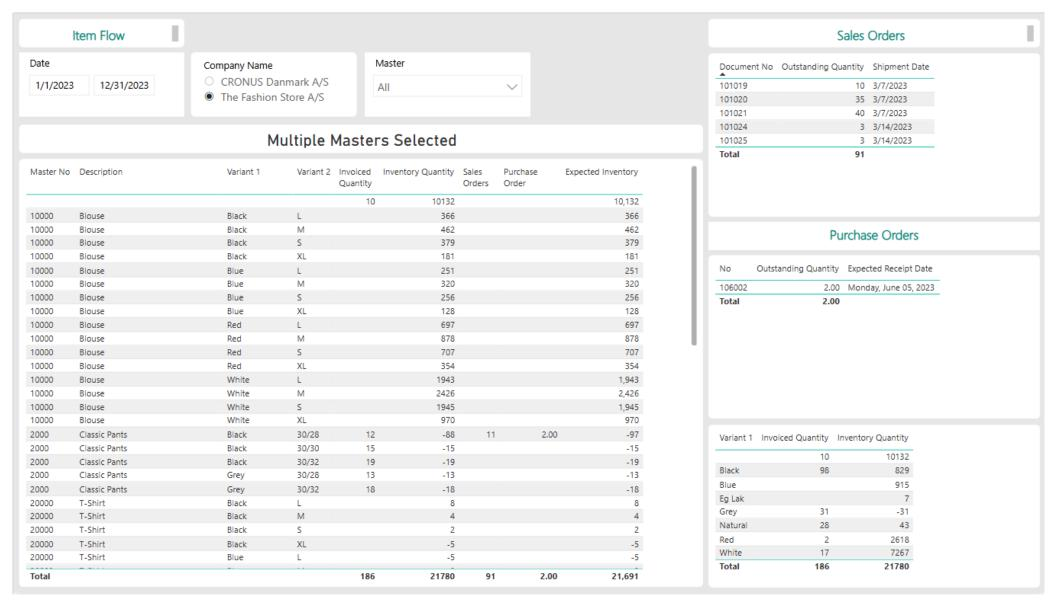


Revenue by Variant



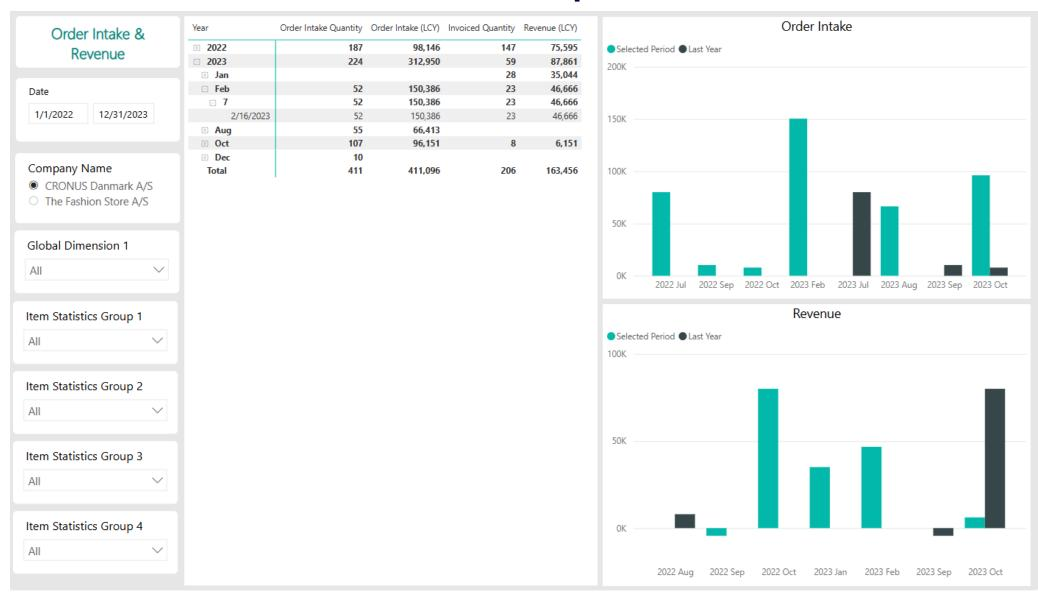


Item Flow



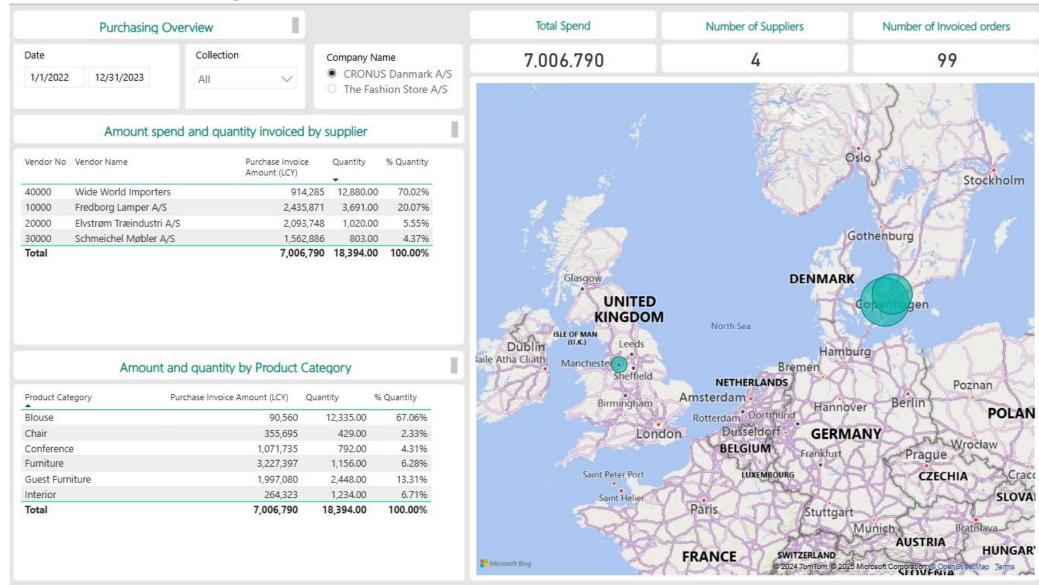


Order Intake & Revenue per month





Purchasing Overview





How does TRIMIT BI provide value to you?

- Get insight into your KPI's
- Visualize trends and performance
- Easy access to your data
- Single Source of truth
- Prebuild reports that are fast, simple and cost effective
- Tailored to TRIMIT
- The best of both worlds standardization and customization





The implementation process















Contact

Establish initial contact to understand your needs and introduce TRIMIT BI's potential.

Demo

Explore the features of TRIMIT BI and Power BI, with a discussion on how it fits your business needs.

Pre-onboarding

Align onboarding expectations and discuss the impact of data quality on reporting.

Installation

Set up Power BI, configure TRIMIT BI, and ensure user access is ready for seamless usage.

Onboarding

Train your team to navigate Power BI, interpret reports, and ensure data quality standards.

Follow-up

Confirm everything is running smoothly and provide support for any questions or issues.

BUSINESS INTELLIGENCE UNLOCKED



Requirements

- General requirements
 - All users most have a Power BI Pro license (10 euro/month).
 - TRIMIT require a dedicated user with Power BI Pro license and BC license.
 - TRIMIT BC Cloud or TRIMIT BC On-prem version BC14 or newer.





Next step

- 1. Find the material related to the webinar
 - Recording
 - Power Point Presentation
 - TRIMIT BI Information
- 2. Contact us

Mathias: <u>MAA@trimit.com</u>

+45 25184489

Julie: <u>JGP@trimit.com</u>

+45 28260981

